

# Jacksonville State University Fall 2021 Fact Book

### **Jacksonville State University**

Office of Institutional Research and Effectiveness 700 Pelham Road North 307 Angle Hall Jacksonville, Alabama 36265 Phone: 256-782-8142 http://www.jsu.edu/ire



# **Table of Contents**

General Information		University Finance	47
History	5	Financial Aid by Source and Type	49
JSU Presidents	5	Financial Aid by Type	49
Accreditation Statement	5	Residence Halls and Apartments	50
University Strategic Plan 2017-2021	6	Student Housing Occupancy by Year	50
Fall 2021 Fast Facts	7	Statement of Revenues, Expenses and Changes in Net Position	51
Administration	9	Shanges in rect residen	01
University Administration	11		
Board of Trustees	15		
President's Cabinet	15		
University Executive Council	15		
Admissions	17		
In-State Fall Tuition, Room and Board	19		
Office of Admissions Applied/Accepted/Enrolled	19		
Average ACT Scores of Full-Time,			
First-Time Freshmen (Fall Terms)	19		
First-Time Freshmen-Dashboard	20		
First-Time Transfer Students-Dashboard	21		
Dual Enrollments Students from Participating			
Alabama High Schools	22		
Dual Enrollment Students by Gender/Ethnicity	22		
Dual Enrollment Students by Term	22		
Enrollment	23		
Full-Time Equivalency by Year and Level	25		
Enrollment by Year	25		
Enrollment by Major Student Types	25		
Enrollment-Dashboard	26		
Enrollment by College/Classification/Status	27		
Enrollment by Ethnicity/Year	27		
Enrollment by Ethnicity/Level	27		
Enrollment by Gender	27		
Enrollment by Level	27		
Age Distribution of Students	28		
Average Age by Level and Year	28		
Undergraduate Enrollment-Dashboard	29		
Graduate Enrollment-Dashboard	30		
Online Distance Education			
Enrollment-Dashboard	31		
International Enrollment-Dashboard	32		
Academics	33		
Retention and Graduation Rates	35		
Degrees Offered Fall 2021	36		
Degrees Awarded by Major and Year	42		
Degrees Awarded by College and Level	45		



# **General University Information**

#### History

From modest beginnings, Jacksonville State University has evolved into the educational center of northeast Alabama. The Alabama Legislature, in the 1882-83 session, created a state normal school when Governor Edward O'Neal signed into law a bill creating the school on February 22, 1883. Jacksonville State Normal School acquired the facilities and equipment of Calhoun College, consisting of 12 acres of land and a two-story brick building. The Board of Directors elected James C. Ryals, Jr. as the first president. The school opened with three instructors: W. J. Borden, mathematics; Eliza A. Bowen, English; and Ida J. Woodward, primary department.

The Normal School remained in operation until 1930 when it became Jacksonville State Teachers College, reflecting an increasingly higher education role for the Institution. Five years later, the College earned regional accreditation from the Southern Association of Colleges and Schools. In 1957, the name again changed to Jacksonville State College when the first graduate program - the master's degree in elementary education - was created.

On August 2, 1966, the State Board of Education was authorized to elevate the College to university status. On August 17, 1967, the Legislature established an independent Board of Trustees for the University and divested jurisdiction from the State Board of Education.

In December, 2010, JSU attained Level 5 accreditation status when the Southern Association of Colleges and Schools Commission on Colleges gave approval for the University to begin offering its first doctoral degree, the Doctor of Science in Emergency Management, beginning Fall semester 2011. JSU was approved to begin offering its second doctoral degree, the Doctor of Nursing Practice, effective Fall 2017.

#### **Presidents**

Jacksonville State University has been served by 12 presidents: James G. Ryals, Jr. (1883-85); J. Harris Chappel (1885-86); Carlton Bartlett Gibson (1886-92); J. B. Jarrett (1892-93); Jacob Forney, IV (1893-99); Clarence William Daugette (1899-1942); Houston Cole (1942-71); Ernest Stone (1971-81); Theron E. Montgomery (1981-86); Harold J. McGee (1986-99); William A. Meehan (1999-2015); John M. Beehler (2015-2019); Don C. Killingsworth, Jr. (2020-Present).

#### Accreditation

Jacksonville State University is accredited by the Southern Association of Colleges and Schools Commission on Colleges to award bachelor's, master's, educational specialist, and doctoral degrees. Contact the Commission on Colleges at 1866 Southern Lane, Decatur, Georgia 30033-4097 or call 404-679-4500 for questions about the accreditation of Jacksonville State University.

In addition to JSU's regional accreditation by the Southern Association of Colleges and Schools to award bachelor's, master's, education specialist, and doctoral degrees, the university offers many programs that have received specialized accreditation from state, regional and/or national professional associations and boards.

# University Strategic Plan 2017-2021

#### **Vision**

Jacksonville State University will be recognized nationally for excellence in providing a transformational learning environment that supports student success and engagement, regional stewardship and innovation.

#### Mission

Jacksonville State University, as a learning-centered community, provides distinctive educational, cultural and social experiences to prepare students to be competent, ethical professionals and engaged, responsible, global citizens.

#### **Core Values**

Jacksonville State University is committed to:

- Student-Centered Culture
- Excellence
- Transformation
- Innovation
- Engagement
- Stewardship
- Integrity
- Inclusivity

### **Key Strategic Initiatives**

- Increase Enrollment
- Expand Regional Stewardship
- Enhance University Resources
- Expand Innovative Educational Experiences
- Enhance Branding and Marketing
- Enhance Human Capital
- Enhance University Infrastructure

### Fall 2021 Fast Facts

Enrollment by Level

Undergraduate: 8,067 Graduate: 1,473 Doctoral: 245 Total: 9,540

# **Highlights**

- Overall enrollment is 9,540 and is the highest in JSU history.
- First-Time freshman enrollment of 1,818 is the highest in JSU history.
- Conferred 2,015 degrees in 2020-2021 and is the highest number conferred in over 20 years.
- Fall undergraduate enrollment headcount of 8,067 is the highest in over 10 years.
- 842 Students participating in the Dual Enrollment program and is the largest number of DE students in JSU history.
- Fall Credit Hour Production of 108,383 is the highest in JSU history.

Degrees Awarded in FY 2020-2021 by Level

Undergraduate: 1,463 Graduate: 539 Doctoral: 13 Total: 2,015 Credit Hour Production by Level

Undergraduate: 60,994 Graduate: 37,432 Doctoral: 9,957 Total: 108,383







### **University Administration**

#### Office of the President

President

Auditor

University Counsel Communications Government Relations

#### **Academic Affairs**

# Provost and Senior Vice President Vice Provost

Continuing Education and Outreach Faculty Commons
Graduate Studies
Online@JSU

#### **Associate Vice Provost**

Sponsored Programs

**Undergraduate Studies and Special Programs** 

# Vice Provost for Student Success Assistant Vice Provost for Advising

Student Success Center Learning Services Disability Resources

First- and Second-Year Experience

Institutional Research and Effectiveness International House and Programs University Registrar

# College of Arts and Humanities Dean

Art and Design Theatre and Film

English

English Language Institute
History and Foreign Languages
Integrated Studies (Undergraduate)
Integrated Studies (Graduate)

Music

JSU Bands (Marching Southerners, etc.)

### College of Business and Industry

#### Dean

#### **Associate Dean**

Applied Engineering Communication

Finance, Economics, and Accounting

Management and Marketing

Center for Economic Development & Business Research

Center for Manufacturing Support Small Business Development Center

WLJS Radio/Chanticleer

#### Don C. Killingsworth, Jr.

Nelson D. Clark Greg Harley Buffy Lockette Leigha Cauthen

# **Christie Shelton Joe Walsh**

Andy Green, Director Mica Mecham, Director Channing Ford, Dean Chris Casey, Director

#### **Lisa Williams**

Michael Wetherholt, Senior Director Lori Owens, Senior Director

#### Timothy King Janet Bavonese

Debra James, Director Courtney Peppers, Director Julie Nix, Director Keaton Glass, Director

Kim Presson, Senior Director Chandni Khadka-Walsh, Director Emily White, Registrar

#### Staci Stone

Seth Johnson, Department Head Randy Blades, Department Head Andrea Porter, Department Head Nick Cates, Director Paul Beezley, Department Head Michelle Green, Director Barbara Cook, Coordinator Renee Baptiste, Department Head Ken Bodiford, Director

# Steven McClung William Scroggins

Dana Ingalsbe, Department Head Christopher McCollough, Department Head Julie Staples, Department Head Brent Cunningham, Department Head Jennifer Green, Director Matt Rosser, Director Ken Grissom, Director Mike Stedham, Director

### **University Administration** (Continued)

# **College of Education and Professional Studies Dean**

Curriculum and Instruction

Counseling and Instructional Support

Family and Consumer Sciences

Secondary Education

Center for Autism Studies

Clinical Experiences

**Teacher Education Services** 

In-Service Center
Instructional Services

Harper Child Development Center

# College of Health Professions and Wellness Dean

#### Associate Dean/Chief Nursing Administrator

Kinesiology

Respiratory Therapy

Graduate and Online Academic Services

Academic Services, CHPW, Undergraduate Programs

Center for Best Practices in Teaching and Learning

**Clinical Services** 

**Graduate Nursing Programs** 

# **College of Science and Mathematics Dean**

Biology

Chemistry and Geosciences

Math, Computing and Information Sciences

Center for Information Security Assurance

Strategic Planning and Special Projects

Herbarium

Planetarium

### College of Social and Behavioral Sciences

#### Dean

Criminal Justice and Forensic Investigation

**Emergency Management and Public Administration** 

Military Science

Sociology and Political Science

Psychology

Social Work

Center for Applied Forensics

Center for Behavioral Studies

Center for Best Practices in Law Enforcement

Center for Disaster Preparedness and Community Resilience

Center for Emergency Preparedness

#### **Houston Cole Library**

#### Dean

Public Services
Technical Services

#### **Kimberly White**

Christie Calhoun, Interim Department Head

Melanie Wallace, Department Head

Christi Trucks, Interim Department Head

Stacie Wolbert, Department Head

Kimberly White, Director

Maria Hayes, Coordinator

Brandy Russell, Director

Brandi Caldwell, Director

Courtney Christopher

Jill Marsh, Director

# Tracey Matthews Betsy Gulledge

Gina Mabrey, Department Head

Ed Goodwin, Department Head

Tammy Johnson, Director

Tricia Nelson, Director

Melissa Duckett & Andrea Rains, Co-Directors

Amber Law, Director

Kimberly Helms, Director

#### **Tim Lindblom**

Lori Hensley, Department Head

L. Joe Morgan, Department Head

Jan Case, Department Head

Eric Gamess, Director

Pete Conroy, Director

Jimmy Triplett, Curator

Laura Weinkauf, Coordinator

#### **Maureen Newton**

H. Dean Buttram, Department Head

Tanveer Islam, Department Head

LTC Travis Easterling, Dir, Prof of Mil. Science

H. Dean Buttram, Interim Department Head

Maureen Newton, Interim Department Head

Maureen Newton, Department Head

Mark Hopwood, Director

Paige McKerchar, Director

Kaleb Littlejohn, Director

Jane Kushma, Director

Sky Huang, Director

#### John-Bauer Graham

John Upchurch, Department Head Jodi Poe, Department Head

### **University Administration** (Continued)

#### **Athletics**

**Director of Athletics** 

Senior Associate Athletic Director

Assistant Athletic Director Academics and SWA

Assistant Athletic Director/Compliance

Associate Athletic Director/Media Relations

Cheerleading Coach

Coordinator of Athletic Operations Director of Sports Performance

Head Soccer Coach Head Softball Coach

**Head Trainer** 

Head Baseball Coach Head Football Coach

Head Men's Basketball Coach Head Men's & Women's Golf Coach Head Men's and Women's Tennis Coach

Head Volleyball Coach

Head Women's Basketball Coach

Head Women's & Men's Track/Cross Country Coach

Rifle Team Coach

Strength and Conditioning Coach

**Greg Seitz** 

Greg Bonds Tracy Broom

Misty Ray

Josh Underwood Brett Langston Avery Davis

TBA

Neil Macdonald Jana McGinnis Michael Polascik

Jim Case
John Grass
Ray Harper
James Hobbs
Mike Mucci
Todd Garvey
Rick Pietri
Matthew Boone
Ron Frost
Gavin Hallford

#### **Enrollment Management**

#### **Vice President**

Financial Aid and Scholarships
Military and Post Traditional Student Services

Enrollment Initiative/Transfer Pathways

Undergraduate Admissions and Recruitment

Marketing and Communication

#### **Emily Messer**

Jessica Wiggins, Director Justin Parker, Director Kelly Martin, Director Lauren Findley, Director

Tim Garner, Chief Marketing Officer

#### Finance and Administration

#### **Senior Vice President**

**Auxilliary Services** 

Student Accounts

Camps, Conferences and Motor Pool

Capital Planning and Facilities

Controller

**Human Resources** 

Procurement and Fixed Assets

#### Allyson Barker, Acting

Kevin Hoult, Director

Alice Wudarczyk, Assistant Controller Trent Sheffield, Assistant Director

David Thompson, Director Anastasia Rodriguez

TBA, Director

Denise Hunt, Director

#### **Information Technology**

#### **Vice President**

Enterprise Information Systems Network Architecture and Infrastructure Support Systems and Security

Technology Support

#### **Vinson Houston**

TBA

Mark Matthews, Director Brad McGriff, Director

**TBA** 

# **University Administration** (Continued)

#### **Student Affairs**

#### **Vice President**

Community Standards and Student Ethics Counseling and Testing Services

**Dean of Students** 

Diversity and Inclusion

Housing Operations and Residence Life

Office on Violence Against Women

Title IX

University Police

RMC/JSU Health Center

University Recreation

#### **University Advancement**

#### **Vice President**

**Advancement Services** 

Alumni Relations

**University Development** 

#### **Terry Casey**

Jasmin Nunez, Director

Julie Nix, Director

Josh Robinson, Associate Dean

Charlcie Vann, Director

Brooke Lyon & Rochelle Smith, Directors

Jana Pickette, Coordinator

Jasmin Nunez, Acting Coordinator

Michael Barton, Director, Public Safety Chief

Anmarie Chandler, CRNP

Joanna Prociuk, Director

#### **Emily Messer, Acting**

Cassie Ward, Director

Kaci Ogle, Director

Bill Nash, Executive Director

### **University Administrative Structure**

#### **Board of Trustees**

Trustee Name	District	Term
The Honorable Kay Ivey	Governor of Alabama	President, Ex Officio
Senator Vivian Davis Figures (Vice Chair)	First	2012-2023
Ms. Gale Saxon Main	Second	2012-2023
Mr. Anthony A. Smoke	Third	2019-2022
Mr. Gregory Brown	Third	2016-2021
Mr. Clarence W. Daugette III	Fourth	2012-2023
Mr. Randall Jones (Chair)	Fifth	2008-2021
Mr. Rusty Fuller	Sixth	2016-2025
Mr. Drew Linn	Seventh	2020-2025
Mr. Randy Owen	In-State At-Large	2000-2024
Mr. Tony İngram	Out-of-State At-Large	2015-2021

#### **President**

Dr. Don C. Killingsworth, Jr.

#### President's Cabinet

- Dr. Christie Shelton, Provost and Senior Vice President for Academic Affairs
- Ms. Allyson Barker, Acting Senior Vice President for Finance and Administration/CFO
- Dr. Emily Messer, Acting Vice President for University Advancement
- Dr. Emily Messer, Vice President for Enrollment Management
- Mr. Vinson Houston, Vice President for Information Technology
- Mr. Terry Casey, Vice President for Student Affairs
- Mr. Greg Harley, University Counsel
- Mr. Greg Seitz, Athletic Director
- Ms. Leigha Cauthen, Director of Government Relations

# **University Executive Council**

- Dr. Don C. Killingsworth, Jr., President
- Dr. Christie Shelton, Provost and Sr. Vice President for Academic Affairs
- Ms. Allyson Barker, Acting Senior Vice President for Finance and Administration/CFO
- Dr. Emily Messer, Acting Vice President for University Advancement
- Dr. Tim King, Vice Provost for Student Success
- Dr. Emily Messer, Vice President for Enrollment Management
- Mr. Vinson Houston, Vice President for Information Technology
- Mr. Terry Casey, Vice President for Student Affairs
- Mr. Greg Harley, University Counsel
- Mr. Greg Seitz, Athletic Director
- Dr. Joe Walsh, Vice Provost
- Ms. Lisa Williams, Associate Vice Provost
- Dr. Staci Stone, Dean, College of Arts and Humanities
- Dr. Steven McClung, Dean, College of Business and Industry
- Dr. Kimberly White, Dean, College of Education and Professional Studies
- Dr. Tracey Matthews, Dean, College of Health Professions and Wellness
- Dr. Maureen Newton, Dean, College of Social and Behavioral Sciences
- Dr. Tim Lindblom, Dean, College of Science and Mathematics
- Mr. John-Bauer Graham, Dean, Library Services
- Mr. Skip Clark, Chief Internal Auditor
- Mr. Tim Garner, Chief Officer, Marketing
- TBA, Director, Human Resources
- Ms. Kim Presson, Senior Director, Institutional Research and Effectiveness
- Ms. Emily White, Registrar
- Ms. Anastasia Rodriguez, Controller
- Mr. Michael Barton, Director of Public Safety, Chief of Police
- Dr. Paul Hathaway, President, Faculty Senate
- Ms. Brooke Robinson, President, Student Government Association







In-State Fall Tuition, Room and Board by Year									
Description	Fall 2017	Fall 2018	Fall 2019	Fall 2020	Fall 2021				
Undergraduate Tuition	\$3,708	\$3,888	\$3,888	\$3,888	\$3,888				
Graduate Tuition	\$3,438	\$3,438	\$3,600	\$3,600	\$3,600				
Doctoral Tuition	\$3,438	\$3,438	\$3,600	\$3,600	\$3,600				
Estimated on Campus Room & Board	\$3,949	\$3,747	\$4,000	\$4,055	\$4,160				

Undergraduate tuition based on 12 credit hour course load in state. Graduate/Doctoral tuition based on 9 credit hour course load in state. Fall 2021 Block Rate Tuition - \$4860 for Freshmen and Sophomores taking 12-18 hours in state.

	Office of Admissions											
		Freshme	en	Transfer								
	Applied	Accepted	Enrolled	Percentage	Applied	Accepted	Enrolled	Percentage				
Fall 2021	10,483	8,003	1,818	23%	1,422	950	555	58%				
Fall 2020	10,932	6,963	1,313	19%	1,578	1,053	643	61%				
Fall 2019	10,217	5,589	1,493	27%	1,384	1,035	629	61%				
Fall 2018	6,108	3,243	1,073	33%	1,211	966	568	59%				
Fall 2017	6,056	3,265	1,147	35%	1,358	1,085	683	63%				

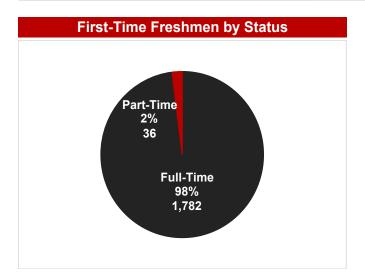
Average ACT Scores for First-Time/Full-Time Freshmen										
	Fall 2017	Fall 2018	Fall 2019	Fall 2020	Fall 2021					
English	23.8	23.7	21.9	21.6	20.0					
Math	21.4	21.2	19.9	19.7	18.6					
Science	23.2	22.9	21.7	21.6	20.1					
Reading	24.5	24.4	23.0	22.7	20.8					
Composite	22.9	22.7	21.4	21.2	19.8					

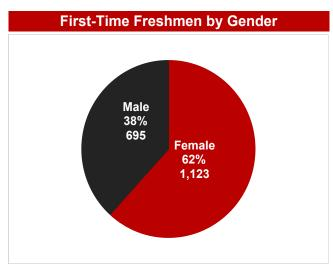
# First-Time Freshmen - Fall 2021

The 1,818 First-Time Freshmen account for 19% of overall university enrollment and 23% of undergraduate enrollment.

First-Time Freshmen by College								
College of Arts and Humanities	304							
College of Business and Industry	356							
College of Education and Professional Studies	155							
College of Health Professions and Wellness	492							
College of Science and Mathematics	232							
College of Social and Behavioral Sciences	279							
Grand Total	1,818							

	First-Time Freshmen by Gender and Ethnicity						
Male	American Indian or Alaska Native	2					
	Asian or Asian American	9					
	Black or African American	226					
	Native Hawaiian or Other Pacific Islander	4					
	White	376					
	Unknown	78					
	Total	695					
Female	American Indian or Alaska Native	6					
	Asian or Asian American	4					
	Black or African American	375					
	Native Hawaiian or Other Pacific Islander	1					
	White	621					
	Unknown	116					
	Total	1,123					
<b>Grand Total</b>		1,818					



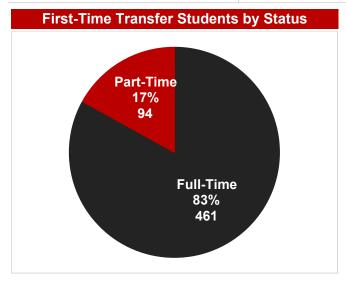


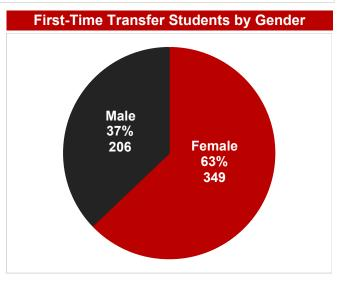
# First-Time Transfer Students - Fall 2021

The **555** First-Time Transfer Students account for **6%** of overall university enrollment.

First-Time Transfer Students by College								
College of Arts and Humanities	52							
College of Business and Industry	100							
College of Education and Professional Studies	110							
College of Health Professions and Wellness	155							
College of Science and Mathematics	53							
College of Social and Behavioral Sciences	85							
Grand Total	555							

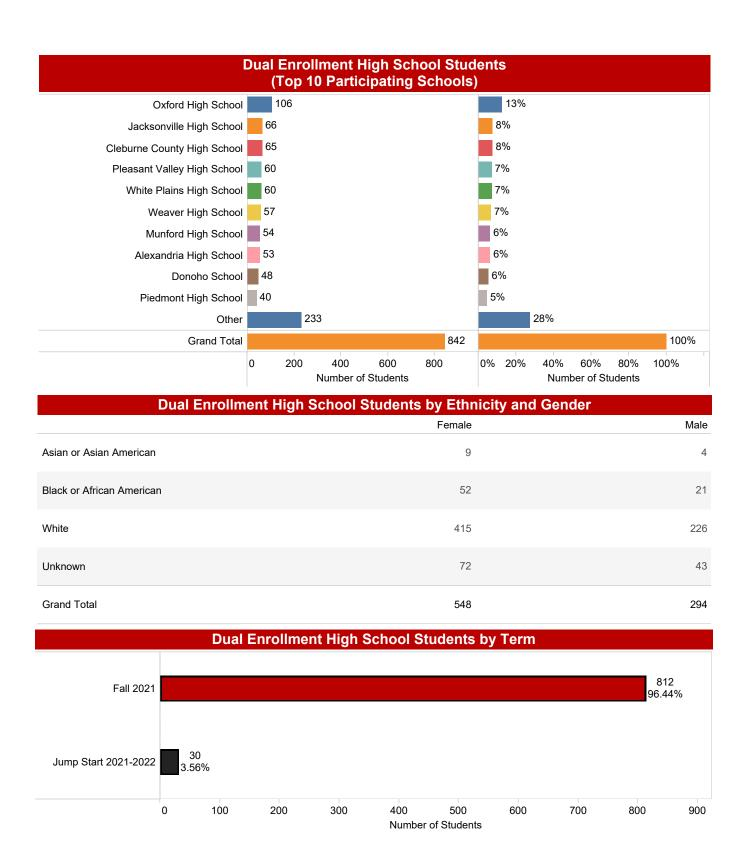
	First-Time Transfer Students by Gender and Ethnicity							
Male	White	131						
	Black or African American	42						
	Asian or Asian American	4						
	Hispanic/Latino	1						
	American Indian or Alaska Native	2						
	Unknown	26						
	Total	206						
Female	White	235						
	Black or African American	62						
	Asian or Asian American	3						
	Hispanic/Latino	1						
	American Indian or Alaska Native	3						
	Unknown	45						
	Total	349						
Grand Total		555						





### **Dual Enrollment Students - Fall 2021**

The **842** Dual Enrollment Students account for **9%** of overall university enrollment and **10%** of undergraduate enrollment.



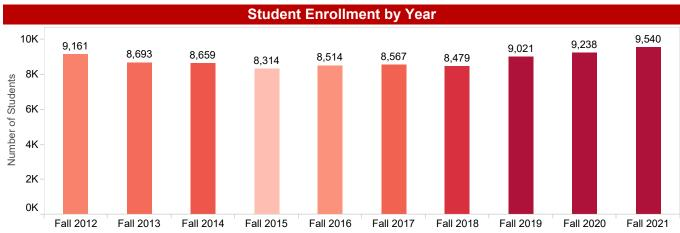




# **Enrollment and FTE - Fall 2021**

Full-Time Equivalency by Year & Level										
Term	Undergraduate	Graduate	Doctoral	Grand Total						
Fall 2021	6,997	735	89	7,821						
Fall 2020	6,723	734	94	7,552						
Fall 2019	6,671	575	77	7,323						
Fall 2018	6,210	519	58	6,788						
Fall 2017	6,317	500	37	6,855						

<sup>1</sup> Undergraduate FTE = Full-Time Undergrad Students + (Part-Time Undergraduate Students \* .403543) 1 Graduate/Doctoral FTE = Full-Time Graduate Students + (Part-Time Graduate Students \* .301702)

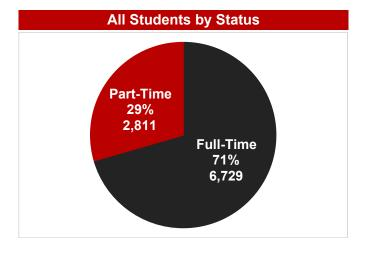


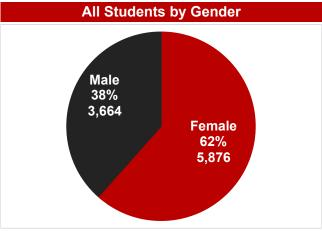
							Stu	dent	Enr	olln	nent	by	Majo	r St	ude	nt T	ypes	\$						
	Со	ntinui	ng		F	First-Ti	me Fr	eshme	en		First-Time Transfer				First-Time Graduate/Doctoral				Aco	Accelerated High School				
5,566	5,605	5,511	5,929			<sup>7</sup> 1,073		1,313		683	568		643	555	299	304		381	391	751			771	842
Fall 2017	Fall 2018	Fall 2019	Fall 2020	Fall 2021	Fall 2017	Fall 2018	Fall 2019	Fall 2020	Fall 2021	Fall 2017	Fall 2018	Fall 2019	Fall 2020	Fall 2021	Fall 2017	Fall 2018	Fall 2019	Fall 2020	Fall 2021	Fall 2017	Fall 2018	Fall 2019	Fall 2020	Fall 2021

# **Overall Enrollment - Fall 2021**

All Students by College							
College of Arts and Humanities	1,075						
College of Business and Industry	1,544						
College of Education and Professional Studies	1,414						
College of Health Professions and Wellness	2,173						
College of Science and Mathematics	812						
College of Social and Behavioral Sciences	1,440						
Other	1,082						
Grand Total	9,540						

	All Students by Gender and Ethnicity			
Male	White	2,294		
	Black or African American	843		
	Unknown	441		
	Asian or Asian American	48		
	American Indian or Alaska Native	18		
	Hispanic/Latino	13		
	Native Hawaiian or Other Pacific Islander	7		
	Total	3,664		
Female	White	3,852		
	Black or African American	1,377		
	Unknown	530		
	Asian or Asian American	61		
	American Indian or Alaska Native	27		
	Hispanic/Latino	25		
	Native Hawaiian or Other Pacific Islander	4		
	Total	5,876		
Grand Total		9,540		





	All Students by College, Classification, and Status														
	College and Hum		Colleg Busines Indus	s and	Colleg Education Profess Stud	on and sional	Colleg Heal Profess and We	lth sions	Colleg Science Mathen	e and	Colleg Social Behav Scien	and rioral	Oth	er	Grand Total
Class	Full- Time	Part- Time	Full- Time	Part- Time	Full- Time	Part- Time	Full- Time	Part- Time	Full- Time	Part- Time	Full- Time	Part- Time	Full- Time	Part- Time	rotar
Freshman	365	19	492	23	204	15	624	30	296	20	376	26	155	862	3,507
Sophomore	140	17	246	29	178	17	325	43	124	12	211	36	2	6	1,386
Junior	166	14	267	34	252	18	325	52	142	19	213	29		1	1,532
Senior	170	72	207	103	224	57	317	93	90	49	157	55	5	43	1,642
Graduate	29	83	71	72	158	291	60	109	33	27	102	185	2	6	1,228
Doctoral								195			1	49			245
Grand Total	870	205	1,283	261	1,016	398	1,651	522	685	127	1,060	380	164	918	9,540

All Students by Ethnicity and Year					
Race/Ethnicity	Fall 2017	Fall 2018	Fall 2019	Fall 2020	Fall 2021
American Indian or Alaska Native	61	46	36	38	45
Asian or Asian American	109	101	105	108	109
Black or African American	1,609	1,592	1,803	1,948	2,220
Hispanic/Latino	85	71	51	41	38
Native Hawaiian or Other Pacific Islander	9	6	4	6	11
White	6,176	6,161	6,254	6,268	6,146
Unknown	518	502	768	829	971
Grand Total	8,567	8,479	9,021	9,238	9,540

All Students by Ethnicity and Level								
	Underg	raduate	Grad	Graduate		Doctoral		l Total
Race/Ethnicity	Students	Percentage	Students	Percentage	Students	Percentage	Students	Percentage
American Indian or Alaska Native	38	0.4%	7	0.1%			45	0.5%
Asian or Asian American	85	0.9%	22	0.2%	2	0.0%	109	1.1%
Black or African American	1894	19.9%	251	2.6%	75	0.8%	2220	23.3%
Hispanic/Latino	28	0.3%	9	0.1%	1	0.0%	38	0.4%
Native Hawaiian or Other Pacific Islander	11	0.1%					11	0.1%
White	5124	53.7%	868	9.1%	154	1.6%	6146	64.4%
Unknown	887	9.3%	71	0.7%	13	0.1%	971	10.2%
Grand Total	8067	84.6%	1228	12.9%	245	2.6%	9540	100.0%

Al	Students by Gende	r
Gender	Students	Percentage
Male	3,664	38.41%
Female	5,876	61.59%
Grand Total	9,540	100.00%

All Students by Level				
	Students	Percentage		
Undergraduate Lower Level	4,893	51.3%		
Undergraduate Upper Level	3,174	33.3%		
Graduate	1,228	12.9%		
Doctoral	245	2.6%		
Grand Total	9,540	100.0%		

# Distribution by Age of Students - Fall 2021

		All Student	s by Status and	Age Distribution		
Status	Age	Fall 2017	Fall 2018	Fall 2019	Fall 2020	Fall 2021
Full-Time	Under 18	20	21	27	31	46
	18-19	2,038	1,912	2,262	2,290	2,597
	20-21	1,915	1,966	2,022	2,166	2,201
	22-24	1,042	1,102	1,145	1,201	1,107
	25-29	355	343	382	365	351
	30-34	165	136	178	182	154
	35-39	82	92	97	109	110
	40-44	59	58	63	60	84
	45-49	51	34	33	43	47
	50-64	27	41	31	30	30
	65+	2	2	2	2	1
	Unknown			1	5	1
	Total	5,756	5,707	6,243	6,484	6,729
Part-Time	Under 18	714	763	768	746	802
	18-19	98	82	90	76	90
	20-21	190	157	146	118	147
	22-24	470	432	438	388	398
	25-29	463	419	375	391	399
	30-34	261	286	277	264	268
	35-39	204	230	245	271	204
	40-44	168	172	166	179	178
	45-49	115	110	144	171	158
	50-64	124	113	119	143	159
	65+	4	7	8	7	8
	Unknown		1	2		
	Total	2,811	2,772	2,778	2,754	2,811
Grand Tota	I	8,567	8,479	9,021	9,238	9,540

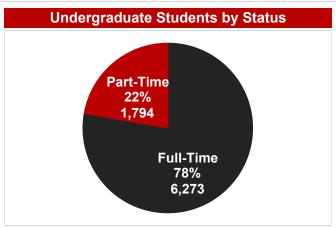
	All Students by Ave	erage Age	
Term	Undergraduate	Graduate	Doctoral
Fall 2021	21.4	32.5	37.8
Fall 2020	21.6	33.0	36.7
Fall 2019	21.6	33.2	37.9
Fall 2018	21.8	33.1	38.4
Fall 2017	22.1	32.4	39.5

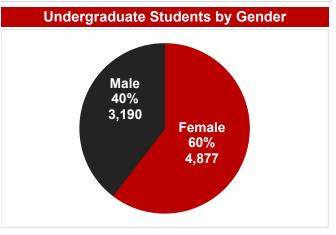
# **Undergraduate Student Enrollment - Fall 2021**

The 8,067 Undergraduate Students account for 85% of overall university enrollment.

Undergraduate Students by College				
Other	1,074			
College of Arts and Humanities	963			
College of Business and Industry	1,401			
College of Education and Professional Studies	965			
College of Health Professions and Wellness	1,809			
College of Science and Mathematics	752			
College of Social and Behavioral Sciences	1,103			
Grand Total	8,067			

	Undergraduate Students by Gender and Ethnicity				
Gender	Race/Ethnicity				
Male	American Indian or Alaska Native	17			
	Asian or Asian American	36			
	Black or African American	751			
	Hispanic/Latino	12			
	Native Hawaiian or Other Pacific Islander	7			
	White	1,962			
	Unknown	405			
	Total	3,190			
Female	American Indian or Alaska Native	21			
	Asian or Asian American	49			
	Black or African American	1,143			
	Hispanic/Latino	16			
	Native Hawaiian or Other Pacific Islander	4			
	White	3,162			
	Unknown	482			
	Total	4,877			
Grand Total	al	8,067			



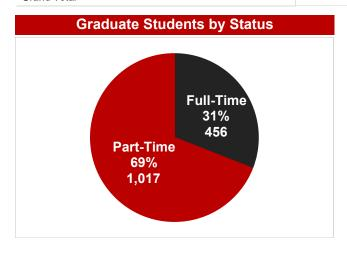


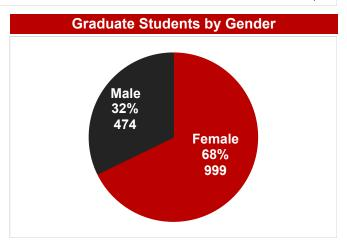
# **Graduate Student Enrollment - Fall 2021**

The 1,473 Graduate Students account for 15% of overall university enrollment.

Graduate Students by College				
Other	8			
College of Arts and Humanities	112			
College of Business and Industry	143			
College of Education and Professional Studies	449			
College of Health Professions and Wellness	364			
College of Science and Mathematics	60			
College of Social and Behavioral Sciences	337			
Grand Total	1,473			

	Graduate Students by Gender and Ethnicity			
Male	American Indian or Alaska Native	1		
	Asian or Asian American	12		
	Black or African American	92		
	Hispanic/Latino	1		
	White	332		
	Unknown	36		
	Total	474		
Female	American Indian or Alaska Native	6		
	Asian or Asian American	12		
	Black or African American	234		
	Hispanic/Latino	9		
	White	690		
	Unknown	48		
	Total	999		
Grand Tota	al	1,473		





# **Online Distance Education Student Enrollment - Fall 2021**

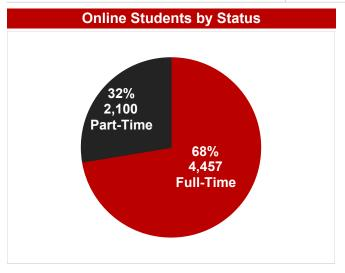
6,557 students are enrolled in at least one online course this fall.

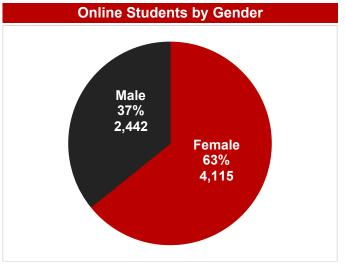
2,222 students are enrolled exclusively in Distance Education courses this fall.

Online Students by College				
College of Arts and Humanities	723			
College of Business and Industry	1,153			
College of Education and Professional Studies	928			
College of Health Professions and Wellness	1,583			
College of Science and Mathematics	491			
College of Social and Behavioral Sciences	1,116			
Non Applicable	563			
Grand Total	6,557			

<sup>\*</sup> Distinct student count of students taking 1 or more online courses

Online Students by Gender and Ethnicity				
Male	American Indian or Alaska Native	13		
	Asian or Asian American	29		
	Black or African American	588		
	Hispanic/Latino	10		
	Native Hawaiian or Other Pacific Islander	5		
	White	1,563		
	Unknown	234		
Female	American Indian or Alaska Native	20		
	Asian or Asian American	43		
	Black or African American	1,023		
	Hispanic/Latino	17		
	Native Hawaiian or Other Pacific Islander	3		
	White	2,642		
	Unknown	367		
Grand Tot	al	6,557		



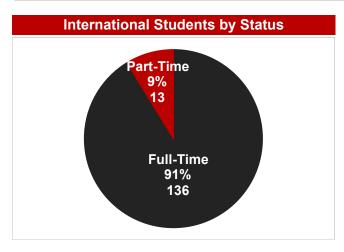


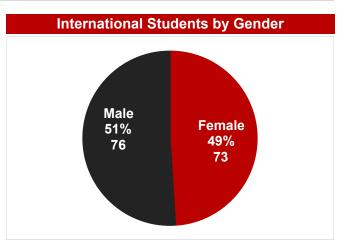
# **International Student Enrollment - Fall 2021**

The 149 International Students account for 1.5% of overall university enrollment.

International Students by College					
College of Arts and Humanities	13				
College of Business and Industry	58				
College of Education and Professional Studies	3				
College of Health Professions and Wellness	18				
College of Science and Mathematics	41				
College of Social and Behavioral Sciences	12				
Other	4				
Grand Total	149				

International Students by Gender and Ethnicity				
Male	Asian or Asian American	23		
	Black or African American	9		
	Hispanic/Latino	1		
	White	23		
	Unknown	20		
	Total	76		
Female	Asian or Asian American	17		
	Black or African American	9		
	Hispanic/Latino	4		
	White	26		
	Unknown	17		
	Total	73		
Grand Tota	ıl	149		

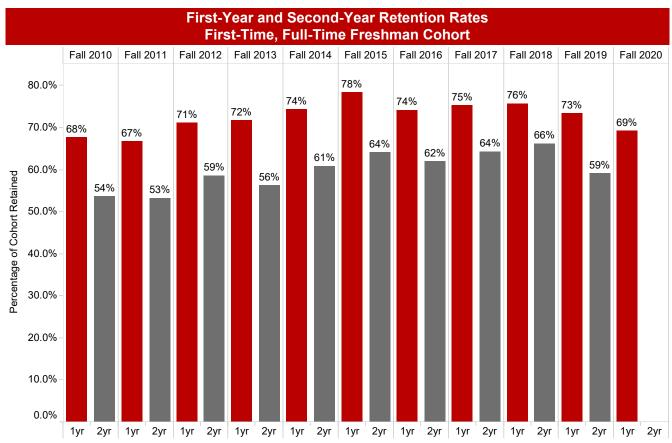


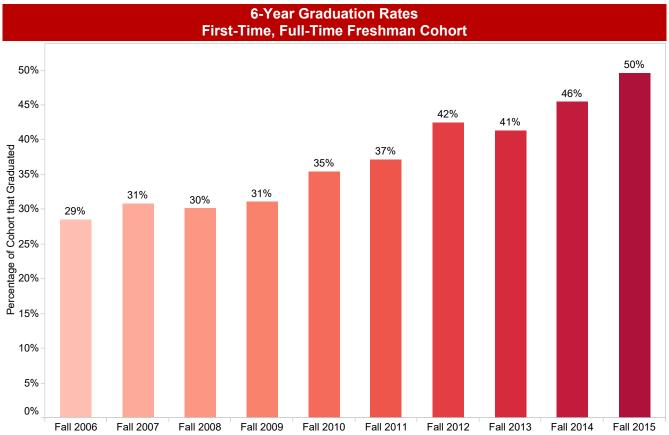






### **Retention and Graduation Rates**





		Degrees Offered Fall 2021 With Regional and Program Accreditations							
Unit	Discipline	Degrees Approved to Award	Accrediting Agency	Concentrations	Accredited Through				
Jacksonville State University		Bachelors	SACSCOC		2024				
,		Masters	SACSCOC		2024				
		Education Specialist	SACSCOC		2024				
		Doctor of Nursing Practice	SACSCOC		2024				
		Doctor of Science	SACSCOC		2024				
College of Arts and Humanities	Art	B.A.	NASAD		2025				
		B.F.A.	NASAD	Art History	2025				
				Ceramics	2025				
				Drawing	2025				
				Graphic Design	2025				
				Painting	2025				
				Photography	2025				
				Printmaking	2025				
		M.F.A.	NASAD	Visual Communication and Design	2025				
	Drama	B.A.	NAST	Performance	2025				
				Production	2025				
	English	B.A.		Creative Writing					
				Literature					
				Professional Writing					
		M.A.  Graduate Certificate							
				Teaching College Literature					
				Teaching College Writing					
-	Film	B.A.							
-	Foreign Languages	B.A.		French					

Unit	Discipline	Degrees Approved to Award	Accrediting Agency	Concentrations	Accredited Through
College of Arts nd Humanities	Foreign Languages	B.A.		Spanish	
	History	B.A., M.A.			
	Integrated Studies	B.A., M.A.			
	Music	B.A.	NASM	General Music	2028
				Music Education	2028
				Performance-Piano	2028
				Performance-Voice	2028
		M.A.	NASM		2028
College of Business and	Accounting	B.S.	AACSB		2023
ndustry	Applied Electronics Engineering	B.S.	ATMAE		2024
	Applied Manufacturing Engineering	B.S.	ATMAE	Design and Automation	2024
				Manufacturing Management	2024
	Business Administration	M.B.A.	AACSB	Accounting	2023
				General	2023
	Communication	B.A.	ACEJMC	Broadcasting	2023
				Digital Journalism	2023
				Public Relations	2023
	Economics	B.A.			
		B.S.	AACSB		2023
	Finance	B.S.	AACSB		2023
	Industrial Leadership	B.S.	ATMAE		2024
	Management	B.S.	AACSB	Entrepreneurship	2023
				Human Resource Management	2023
				Information Management/E-Commerce	2023

Degrees Offered Fall 2021

		Degrees ( With Regional and	Offered Fall 2021 d Program Accre		
Unit	Discipline	Degrees Approved to Award	Accrediting Agency	Concentrations	Accredited Through
College of Business and Industry	Manufacturing Systems Technology	M.S.	ATMAE		2024
,	Marketing	B.S.	AACSB		2023
	Occupational Safety & Health Management	B.S.	ATMAE		2024
College of Education and	Counselor Education	M.S., Ed.S	CACREP	Clinical Mental Health	2026
Professional Studies				School Counseling	2026
			CAEP	School Counseling	2028
	Curriculum and Instruction	M.S. Ed.	CAEP	Early Childhood/Special Education	2028
		B.S. Ed.	CAEP	Early Childhood/Elementary Education P-3/K-6	2028
		B.S. Ed., M.S. Ed.	CAEP	Collaborative K-6/6-12	2028
	Early Childhood Education	M.S.Ed.	CAEP	General	2028
				Special Education	2028
	Education, General	Ed.S.	CAEP	Physical Education	2028
	Elementary Education	M.S.Ed.	CAEP		2028
	Family & Consumer Sciences	B.S.	AAFCS	Child Development	2023
				Community Nutrition	2023
				Hospitality and Culinary Management	2023
				Human Sciences	2023
				Merchandising	2023
			AAFCS/ACEND	Dietetics	2022
	Instructional Leadership	M.S. Ed., Ed.S	CAEP		2028
	Instructional Technology	M.S. Ed.			
	Library Media	M.S. Ed., Ed.S	CAEP		2028
	Reading Specialist	M.S.Ed.	CAEP		2028
	Secondary Education	B.S. Ed., M.S. Ed.	CAEP	Biology	2028

	\	With Regional and	d Program Accre		
Unit	Discipline	Degrees Approved to Award	Accrediting Agency	Concentrations	Accredited Through
College of Education and Professional	Secondary Education	B.S. Ed., M.S. Ed.	CAEP	Business/Marketing Education	2028
Studies				English Language Arts	2028
				Family & Consumer Sciences	2028
				General Science	2028
				History	2028
				Mathematics	2028
				Social Studies	2028
	Teacher Leader	Ed.S	CAEP		2028
College of Health	Athletic Training	MAT			
Professions and Wellness	Exercise Science & Wellness	B.S.		Human Performance	
				Clinical	
	Nursing	B.S.N., M.S.N, DNP	CCNE		2023
	Physical Education	B.S. Ed., M.S. Ed.	CAEP	P-12 Teacher Education	2028
		M.S.Ed.		Human Performance	
				Nutrition	
	Population Health Nursing	Graduate Certificate	CCNE	Emergency Preparedness Nursing Coordinator	2023
				Nursing Education	2023
		M.S.N.	CCNE		2023
	Respiratory Therapy	B.SR.T.	CoARC*		2022
	Sport Management	M.S.	CAEP		2028
	Sport Management and Recreation Studies	B.S.		Recreational Leadership	
				Sport Management	
College of Science and	Biology	B.A.			
Mathematics		B.S.		Cellular and Molecular Biology	

**Degrees Offered Fall 2021** 

	,	Degrees ( With Regional and	Offered Fall 202 <sup>2</sup> I Program Accre		
Unit	Discipline	Degrees Approved to Award	Accrediting Agency	Concentrations	Accredited Through
College of Science and Mathematics	Biology	B.S.		Ecology and Environmental Biology	
				Marine Biology	
				Organismal Biology	
				Pre-Health Professional Biology	
		M.S.			
	Chemistry	B.S.		Medicinal Chemistry	
				Pre-Health Professional Chemistry	
			ACS	General Chemistry	2022
	Computer Information Systems	B.S.	CAC of ABET	General	2023
	•			Information Assurance	2023
				Web Development	2023
	Computer Science	B.S.	CAC of ABET	Game Development	2023
				General	2023
				Information Assurance	2023
	Computer Systems and Software Design	M.S.	CAC of ABET		2023
	Drone Piloting and Spacial Data Analytics	Undergraduate Certificate			
	Geographical Information Science and Technology	M.S			
	Geography	B.S.			
				Geospatial Technology	
	Mathematics	B.S.			
				General	
				Traditional	
		M.S.			
	Sustainable Trail Science	Undergraduate Certificate			

		Degrees ( With Regional and	Offered Fall 2021 I Program Accre		
Unit	Discipline	Degrees Approved to Award	Accrediting Agency	Concentrations	Accredited Through
College of Social and	Criminal Justice	B.S.		Law Enforcement	
Behavioral Sciences				Offender Rehabilitation	
		M.S.			
	Emergency Management	B.S., M.S., D.Sc.			
	Forensic Investigation	B.S.			
	Political Science	B.A.			
	Psychology	B.S.			
		M.S.	ABAI		2023
	Public Administration	M.P.A.	NASPAA	Administrative Management	2022
				Criminal Justice	2022
				Education	2022
				Emergency Management	2022
				Political Science	2022
	Social Work	B.S.W.	CSWE		2026
		M.S.W.	CSWE		2026
	Sociology	B.S., B.A.			

## **Academic Accrediting Agencies**

AACSB International - The Association to Advance Collegiate Schools of Business

AAFCS - American Association of Family and Consumer Sciences

ACEJMC - Accrediting Council on Education in Journalism and Mass Communication

ACEND - Accreditation Council for Education in Nutrition and Dietetics

ACS - American Chemical Society

ATMAE - Association for Technology, Management and Applied Engineering

CAC of ABET - Computing Accreditation Commission of Accreditation Board of Engineering and Technology

CACREP - Council for Accreditation of Counseling and Related Educational Programs

CAEP - Council for the Accreditation of Educator Preparation

CCNE - Commission on Collegiate Nursing Education

CSWE - Council on Social Work Education

CoARC - Commission on Accreditation for Respiratory Care (Provisional Status\*)

NASAD - National Association of Schools of Art and Design

NASM - National Association of Schools of Music

NASPAA - National Association of Public Affairs and Administration

NAST - National Association of Schools of Theatre

NCATE - National Council for Accreditation of Teacher Education

SACSCOC - Southern Association of Colleges and Schools Commission on Colleges

		Degrees Awarded					
Major	Degree	Concentration	2016-2017	2017-2018	2018-2019	2019-2020	2020-2021
Accounting	Bachelor of Science	n/a	59	50	32	52	49
Applied Electronic Engineering	Bachelor of Science	n/a	3	7	5	6	12
Applied Manufacturing Engineer	Bachelor of Science	Design and Automation	8	6	14	17	9
		Manufacturing Management	3	9	7	7	6
Art	Bachelor of Arts	Graphic Design	1	2	1	0	1
		Painting	1	0	0	0	0
		Photography	1	1	0	0	0
		n/a	1	1	1	7	6
	Bachelor of Fine Arts	Ceramics	0	0	1	0	0
		Drawing	2	0	3	1	1
		Graphic Design	8	7	14	13	14
		Painting	4	1	0	4	0
		Photography	0	5	1	2	0
		Printmaking	1	0	0	0	0
Biology	Bach of Science in Education	General Science	0	0	0	0	3
	Bachelor of Arts	General	4	0	4	0	0
		Natural History	1	0	1	0	0
		n/a	1	2	2	6	3
	Bachelor of Science	Cellular and Molecular Biology	6	5	13	9	10
		Ecology Environmental BY	5	5	7	7	7
		Marine Biology	3	2	0	4	2
		Organismal Biology	2	4	5	4	7
		Pre-Health Prof Biology	30	23	16	28	33
	Master of Science	n/a	9	11	16	11	14
	Master of Science in Education	n/a	1	1	0	1	1
Biology - Education	Bach of Science in Education	General Science	4	9	3	11	0
3,		n/a	0	1	1	1	0
Business Administration	Master of Business Admin	Accounting	7	1	5	5	2
	made or Buomese / tamm	General	21	31	18	22	26
Business Economics	Bachelor of Science	n/a	3	5	4	4	3
Business Marketing Education	Bach of Science in Education	n/a	1	2	2	0	0
Duominos mamosing Dudouson	Master of Science in Education	n/a	0	0	0	2	0
Chemistry	Bachelor of Science	Applied Chemistry	0	1	3	5	4
Officialistry	Bachelor of Galeriae		2	0	0	0	0
		Bio Chemistry General	3	2	1	1	0
		Prof Chemistry with ACS Cert.	0	3	0	4	0
		•	2	1	0	0	0
		Professional Chemistry					
O. Habaratian Ed Elementers	Martin of Orlanda in Education	Pre-Health Prof Chemistry	0	0	0	0	1
Collaborative Ed Elementary	Master of Science in Education	n/a	1	0	0	0	0
Collaborative Educ K 6, 6, 12	Master of Science in Education	n/a	1	2	0	0	0
Collaborative Educ K-6, 6-12	Bach of Science in Education	n/a	8	8	5	1	0
0	Master of Science in Education	n/a	15	16	8	0	0
Communication	Bachelor of Arts	Broadcast	27	23	17	19	17
		Digital Journalism	4	9	3	1	5
		Print Journalism	0	1	0	0	1
		n/a	0	0	1	0	0
		Public Relations	22	18	23	22	21
Community Health Nursing	Master of Science in Nursing	Emergency Management	0	1	1	0	0
		Nursing Education/Educator	2	7	3	0	0
		n/a	11	2	1	1	0
Computer Information Systems	Bachelor of Science	General	7	9	6	12	6
		Info Security & Assurance	6	8	11	14	11
		Web Technologies & Development	0	0	2	4	1
Computer Science	Bachelor of Science	Game Development	1	8	3	4	10
		General	10	6	10	12	11
		Info Security & Assurance	4	2	8	13	6
Counselor Education	Educational Specialist	Clinical Mental HIth Counsel	7	3	3	6	6
	·						


		Degrees Awarded					
Major	Degree	Concentration	2016-2017	2017-2018	2018-2019	2019-2020	2020-2021
Counselor Education	Educational Specialist	School Counseling Education	2	5	1	13	6
	Master of Science	Clinical Mental HIth Counsel	15	13	7	7	7
		Community Agency Counseling	0	1	0	0	0
		n/a	0	0	0	0	2
		School Counseling Ed Cert	0	4	3	2	1
		School Counseling Ed Non Cert	3	2	8	4	2
Criminal Justice	Bachelor of Science	Corrections	6	4	5	4	2
		Forensic Investigation	28	33	15	4	1
		Law Enforcement	38	17	33	22	17
		Offender Rehabilitation	0	0	0	1	3
		n/a	1	0	0	0	0
	Master of Science	n/a	6	8	5	7	15
Drama	Bachelor of Arts	Design	3	0	0	0	0
		Performance	1	5	2	3	2
		Production	0	1	2	3	3
Early Childhood Education	Master of Science in Education	n/a	11	5	12	10	14
Early Childhood Elementary Ed	Bach of Science in Education	n/a	79	72	79	74	65
Early Childhood Special Ed	Master of Science in Education	n/a	1	0	0	0	0
Economics	Bachelor of Arts	n/a	0	1	1	3	7
	Bachelor of Science	n/a	2	0	0	0	0
Education	Educational Specialist	Collaborative Ed Elementary	1	1	0	0	0
		Collaborative Ed Secondary	0	1	0	0	0
		Elementary Education	1	0	0	0	0
		General Science	1	0	0	0	0
		Library Media	2	4	3	4	6
		Physical Education	6	9	9	8	25
		Teacher Leader	3	14	3	17	20
Elementary Ed Collaborative	Bach of Science in Education	n/a	2	0	0	0	0
Elementary Education	Master of Science in Education	n/a	19	14	19	9	41
Emer Preparedness Nursing Coor	Certificate	n/a	0	0	2	0	0
Emergency Management	Bachelor of Science	n/a	39	31	33	25	35
	Certificate	n/a	0	7	4	4	1
	Doctor of Science	n/a	2	8	3	0	0
	Master of Science	n/a	15	14	30	41	52
English	Bach of Science in Education	English Language Arts	0	0	0	0	8
	Bachelor of Arts	n/a	17	21	16	17	20
	Master of Arts	n/a	4	5	10	7	5
English - Education	Bach of Science in Education	English Language Arts	17	5	12	24	0
		n/a	0	0	1	0	0
English Language Arts	Master of Science in Education	n/a	1	7	8	6	7
Exercise Science/Wellness	Bachelor of Science	Clinical	7	8	14	12	28
		Human Performance	12	22	25	36	30
		n/a	34	13	4	3	0
Family and Consumer Sciences	Bach of Science in Education	n/a	7	3	2	5	5
	Bachelor of Science	Child Development	14	14	10	16	17
		Community Nutrition	1	1	2	1	1
		Dietetics	13	8	5	7	5
		Hospitality and Culinary Mgmt	6	5	1	4	0
		Human Sciences	3	8	1	8	8
		Merchandising	5	6	8	6	2
	Master of Science in Education	n/a	3	1	2	0	0
Finance	Bachelor of Science	n/a	35	39	24	37	33
Foreign Language	Bachelor of Arts	Spanish	1	3	0	3	2
Forensic Investigation	Bachelor of Science	Criminal Investigations	0	0	19	31	32
		Forensic Laboratory/Technician	0	0	4	6	13
General Science	Master of Science in Education	n/a	5	2	0	2	3
Geographic Information Systems	Certificate	n/a	0	1	0	0	0

Marging   Degree   Concentation   2016-2017   2017-2018   2018-2019   2019-			Degrees Awarded					
Mart Math S Physical Education   Section of Sciences in Education   Pair Not Section of Sciences in Education   Pair Not Section of Aris   Pair Not Sectio	Major	Degree	Concentration	2016-2017	2017-2018	2018-2019	2019-2020	2020-2021
Heating & Physical Education   Section of Sciences in Education   Section of Sciences   Section of Sciences in Education   Section of Sciences	Geography	Bachelor of Science	General	0	0	1	0	0
Beach of Science in Education   Pick   Pic			n/a	11	12	14	9	13
Part	Health & Physical Education	Bach of Science in Education	n/a	0	0	0	7	10
Baselor of Aris   Master of Aris   No	History	Bach of Science in Education	n/a	0	0	0	0	4
Mester of Arts   Master of Secretar in Education   Na			Social Studies	0	0	0	0	20
Mater of Science in Education   February		Bachelor of Arts	n/a	14	10	16	15	8
Fisher   Februariston   Bach of Science in Education   Social Science   A   0   0   0   0   0   0   0   0   0		Master of Arts	n/a	3	2	1	6	4
Probability		Master of Science in Education	n/a	1	2	0	1	4
Manufacturia Laedenhip   Bachelor of Science   February   Agriculture    History - Education	Bach of Science in Education	n/a	5	14	6	7	0	
Industrial Leadership   Bachelor of Science   n/a			Social Science	4	0	0	0	0
Part			Social Studies	2	3	5	11	0
Mater of Science in Education   Na	Industrial Leadership	Bachelor of Science	n/a	10	4	4	2	4
Master of Science in Education   N/a   45   46   38   44   9   1   1   1   1   1   1   1   1   1	Instructional Leadership	Certificate	n/a	0	0	0	0	15
Instructional Technology   Master of Science   No.		Educational Specialist	n/a	4	4	9	23	18
Master of Arts		Master of Science in Education	n/a	45	46	38	44	9
Master of Arts   Na	Instructional Technology	Master of Science	n/a	0	6	14	8	11
Bachelor of Arts   Na	Integrated Studies	Bachelor of Arts	n/a	57	76	81	103	101
Library Media   Master of Science in Education   n/a   11   5   9   3   4		Master of Arts	n/a	0	0	0	1	6
Library Media         Master of Science in Education         n/a         11         5         0         3         4           Management         Bachelor of Science         Enterpreneurship         0         2         1         7         7           Management         Human Resource Management         17         18         12         16         17           Human Resource Management         17         18         12         16         17           Manufacturing Systems Tech         Mester of Science         n/a         59         50         36         45         45           Marketing         Bachelor of Science         n/a         31         43         43         39         50           Mather of Science         n/a         0         0         0         0         5           Mather of Science in Education         n/a         0         0         0         0         5           Mather of Science in Education         n/a         3         1         0         0         1         0         1         0         0         1         0         1         0         1         0         0         1         1         0         0         1 <t< td=""><td>Liberal Studies</td><td>Bachelor of Arts</td><td>n/a</td><td>15</td><td>1</td><td>1</td><td>2</td><td>1</td></t<>	Liberal Studies	Bachelor of Arts	n/a	15	1	1	2	1
Management   Bachelor of Science   Enterpreneurship   0   2   1   7   7   7   7   7   7   7   7   7		Master of Arts	n/a	4	4	4	6	5
Human Resource Management   17	Library Media	Master of Science in Education	n/a	11	5	9	3	4
Information Mgmt Economeroe	Management	Bachelor of Science	Entrepreneurship	0	2	1	7	7
Marketuring Systems Tech   Master of Science   Aria   A			Human Resource Management	17	18	12	16	17
Marufacturing Systems Tech   Master of Science   Na			Information Mgmt E-commerce	4	3	6	3	3
Marketing         Bachelor of Science         n/a         31         43         43         39         50           Mathematics         Bach of Science in Education         n/a         0         0         0         0         0         5           Bachelor of Science         Acplied         3         1         0         1         1           General         4         4         2         5         6         1         0         0         2         2         1         1         0         0         2         2         1         1         0         0         2         2         1         0         0         0         0         0         0         0         0         0         0         0			n/a	59	50	36	45	45
Mathematics         Bach of Science in Education         n/a         0         0         0         0         0           Bachelor of Science         Applied         3         3         1         0         1           General         4         4         2         5         6           Traditional         0         3         2         2         1           Master of Science in Education         n/a         2         2         0         2         1           Master of Science in Education         n/a         3         4         2         2         2           Mathematics - Education         8 Bach elor of Arts         Education - Instrumental         12         22         16         21         24           Music         Education - Vocal         1         4         3         4         3         4         3         4         3         4         3         4         3         4         3         4         3         4         3         4         3         4         3         3         4         3         3         4         3         3         4         3         3         4         3         3         4	Manufacturing Systems Tech	Master of Science	n/a	7	1	3	6	5
Public   P	Marketing	Bachelor of Science	n/a	31	43	43	39	50
Pattern   Patt	Mathematics	Bach of Science in Education	n/a	0	0	0	0	5
Heave the problem of the properties of the problem of the p		Bachelor of Science	Applied	3	3	1	0	1
Master of Science         Traditional         0         3         2         2         1           Master of Science in Education         n/a         3         4         2         2         2         2         2         2         2         1         1         4         2         4         2         2         2         4         4         3         3         4         3         3         4         3         3         4         3         3         4         3         3         4         3         3         4         1         2         3         3         3         4         1         2         3         3         3         4         1         1         2         3         3         4			General	4	4	2	5	6
Master of Science   Infantation   Infantat			Theoretical	2	1	1	1	0
Master of Science in Education         n/a         3         4         2         2         2           Mathematics - Education         Bach of Science in Education         n/a         7         14         4         5         0           Music         Bachelor of Arts         Education - Instrumental         12         22         16         21         24           Music         Education - Vocal         1         4         3         4         3         4         3         4         3         4         3         4         3         4         1         2         3         4         1         2         3         3         4         1         2         3         3         4         1         2         3         3         4         1         2         3         3         4         1         2         3         3         4         1         2         3         3         4         1         2         3         3         4         1         2         3         3         4         1         2         3         3         4         1         1         0         0         0         0         0         0			Traditional	0	3	2	2	1
Mathematics - Education         Bach of Science in Education         n/a         7         14         4         5         0           Music         Bachelor of Arts         Education - Instrumental         12         22         16         21         24           Music         Education - Vocal         1         4         3         4         3           Master of Arts         Education - Instrumental         3         4         1         2         3           Education - Vocal         9         3         12         10         5           Master of Arts         Education - Vocal         0         2         1         0         0           Education - Vocal         0         2         1         0         14         0         0         0         0         14         0         0         0         0         0         14         0         0         0         0         14         0         0		Master of Science	n/a	2	2	0	2	1
Musice		Master of Science in Education	n/a	3	4	2	2	2
Education - Vocal         1         4         3         4         3           General         9         3         12         10         5           Master of Arts         Education - Instrumental         3         4         1         2         3           Education - Vocal         0         2         1         0         0           Nursing         Bachelor of Science in Nursing         n/a         291         291         292         288         313           Nursing         Doctor of Nursing Practice         n/a         0         0         0         0         0         16         13         4         0 </td <td>Mathematics - Education</td> <td>Bach of Science in Education</td> <td>n/a</td> <td>7</td> <td>14</td> <td>4</td> <td>5</td> <td>0</td>	Mathematics - Education	Bach of Science in Education	n/a	7	14	4	5	0
Master of Arts   Education - Instrumental   3   4   1   2   3   3   3   3   3   3   3   3   3	Music	Bachelor of Arts	Education - Instrumental	12	22	16	21	24
Master of Arts         Education - Instrumental         3         4         1         2         3           Education - Vocal         0         2         1         0         0           Nursing         Bachelor of Science in Nursing         n/a         291         291         292         288         313           Nursing         Doctor of Nursing Practice         n/a         0         0         0         16         13           Master of Science in Nursing         Adult Gero Acute Nurse Practitioner         0         0         0         14         0           Nursing (MSN)         Master of Science in Nursing         Adult Gero Acute Nurse Practitioner         0         0         0         14         0           Nursing (MSN)         Master of Science in Nursing         Adult Gero Acute Nurse Practitioner         0         0         0         0         17           Family Nurse Practitioner         0         0         0         0         0         17           Poccupation Safety & Hith Mgmt         Bachelor of Science         n/a         11         1         7         0         1           Physical Education         Bach of Science in Education         n/a         14         20         12         <			Education - Vocal	1	4	3	4	3
Education - Vocal   0   2   1   0   0   0   0   0   0   0   0   0			General	9	3	12	10	5
Nursing Nursing Nursing Nate of Science in Nursing Practice         n/a         291         291         292         288         313           Nursing Nursing Nursing Nursing Practice         n/a         0         0         0         0         16         13           Nursing (MSN)         Master of Science in Nursing Nursing (MSN)         Adult Gero Acute Nurse Practitioner Nursing Nurse Practitioner         0		Master of Arts	Education - Instrumental	3	4	1	2	3
Nursing   Bachelor of Science in Nursing   n/a   291   291   292   288   313			Education - Vocal	0	2	1	0	0
Doctor of Nursing Practice   n/a   0   0   0   16   13			General	2	0	2	0	0
Master of Science in Nursing         Adult Gero Acute Nurse Prac         0         0         0         14         0           Nursing (MSN)         Master of Science in Nursing         Adult Gero Acute Nurse Prac         0         1         1         0         0         0         1         1         0         0         0         0         0         0         0         0         0         0         0         0         0         0         0         0	Nursing	Bachelor of Science in Nursing	n/a	291	291	292	288	313
Nursing (MSN)   Master of Science in Nursing   Adult Gero Acute Nurse Practitioner   0   0   0   0   0   0   17		Doctor of Nursing Practice	n/a	0	0	0	16	13
Nursing (MSN)         Master of Science in Nursing         Adult Gero Acute Nurse Prac         0         0         0         0         17           Family Nurse Practitioner         0         0         0         0         0         24           Nursing Education/Educator         Certificate         n/a         1         1         7         0         1           Occupation Safety & HIth Mgmt         Bachelor of Science         n/a         12         15         31         16         25           Physical Education         Bach of Science in Education         n/a         14         20         12         5         0           Master of Science in Education         Human Performance         4         6         4         3         5           Nutrition         0         0         2         1         0           Political Science         Bachelor of Arts         n/a         16         19         9         21         23           Population Health         Master of Science in Nursing         Emergency Management         0         0         5         9         9		Master of Science in Nursing	Adult Gero Acute Nurse Prac	0	0	0	14	0
Family Nurse Practitioner   0   0   0   0   0   24			Family Nurse Practitioner	0	0	0	20	0
Nursing Education/Educator         Certificate         n/a         1         1         7         0         1           Occupation Safety & HIth Mgmt         Bachelor of Science         n/a         12         15         31         16         25           Physical Education         Bach of Science in Education         n/a         14         20         12         5         0           Master of Science in Education         Human Performance         4         6         4         3         5           Nutrition         0         0         2         1         0           n/a         12         10         19         9         17           Political Science         Bachelor of Arts         n/a         16         19         9         21         23           Population Health         Master of Science in Nursing         Emergency Management         0         0         2         2         0           Nursing Education/Educator         0         0         5         9         9	Nursing (MSN)	Master of Science in Nursing	Adult Gero Acute Nurse Prac	0	0	0	0	17
Occupation Safety & Hith Mgmt         Bachelor of Science         n/a         12         15         31         16         25           Physical Education         Bach of Science in Education         n/a         14         20         12         5         0           Master of Science in Education         Human Performance         4         6         4         3         5           Nutrition         0         0         2         1         0           n/a         12         10         19         9         17           Political Science         Bachelor of Arts         n/a         16         19         9         21         23           Population Health         Master of Science in Nursing         Emergency Management         0         0         2         2         0           Nursing Education/Educator         0         0         5         9         9			Family Nurse Practitioner	0	0	0	0	24
Physical Education         Bach of Science in Education         n/a         14         20         12         5         0           Master of Science in Education         Human Performance         4         6         4         3         5           Nutrition         0         0         2         1         0           n/a         12         10         19         9         17           Population Health         Master of Science in Nursing         Emergency Management         0         0         2         2         0           Nursing Education/Educator         0         0         5         9         9	Nursing Education/Educator	Certificate	n/a	1	1	7	0	1
Master of Science in Education         Human Performance         4         6         4         3         5           Nutrition         0         0         2         1         0           n/a         12         10         19         9         17           Population Health         Master of Science in Nursing         Emergency Management         0         0         2         2         0           Nursing Education/Educator         0         0         5         9         9	Occupation Safety & HIth Mgmt	Bachelor of Science	n/a	12	15	31	16	25
Nutrition         0         0         2         1         0           n/a         12         10         19         9         17           Political Science         Bachelor of Arts         n/a         16         19         9         21         23           Population Health         Master of Science in Nursing         Emergency Management         0         0         2         2         0           Nursing Education/Educator         0         0         5         9         9	Physical Education	Bach of Science in Education	n/a	14	20	12	5	0
Political Science         Bachelor of Arts         n/a         12         10         19         9         17           Population Health         Master of Science in Nursing         Emergency Management         0         0         2         2         0           Nursing Education/Educator         0         0         5         9         9		Master of Science in Education	Human Performance	4	6	4	3	5
Political Science         Bachelor of Arts         n/a         16         19         9         21         23           Population Health         Master of Science in Nursing         Emergency Management         0         0         2         2         0           Nursing Education/Educator         0         0         5         9         9			Nutrition	0	0	2	1	0
Population Health Master of Science in Nursing Emergency Management 0 0 2 2 0 Nursing Education/Educator 0 0 5 9 9			n/a	12	10	19	9	17
Nursing Education/Educator 0 0 5 9 9	Political Science	Bachelor of Arts	n/a	16	19	9	21	23
	Population Health	Master of Science in Nursing	Emergency Management	0	0	2	2	0
n/a 0 2 11 10 8			Nursing Education/Educator	0	0	5	9	9
			n/a	0	2	11	10	8

		Degrees Awarded					
Major	Degree	Concentration	2016-2017	2017-2018	2018-2019	2019-2020	2020-202
Psychology	Bachelor of Science	n/a	58	28	27	33	33
	Master of Science	n/a	6	7	6	2	8
Public Administration	Master of Public Adm	Administrative Management	8	10	8	9	6
		Criminal Justice	1	1	4	1	1
		Education	2	1	1	0	3
		Emergency Management	1	6	4	3	3
		Geographic Information Systems	1	0	0	0	0
		Political Science	4	3	4	1	0
Reading Specialist	Master of Science in Education	n/a	0	0	3	6	3
Recreation Leadership	Bachelor of Science	n/a	6	5	1	0	0
Respiratory Therapy	Bach of Scien in Resp Therapy	n/a	0	4	33	28	39
Social Science	Master of Science in Education	n/a	2	0	0	0	0
Social Studies	Master of Science in Education	n/a	1	0	4	1	3
Social Work	Bachelor of Social Work	n/a	55	52	47	58	47
Social Work (MSW)	Master of Social Work	n/a	0	0	13	23	31
Sociology	Bachelor of Arts	n/a	0	0	3	0	0
	Bachelor of Science	n/a	10	11	1	8	5
Spanish	Bach of Science in Education	n/a	1	0	1	0	0
Spec Ed Collaborative K-6/6-12	Bach of Science in Education	n/a	0	1	17	7	17
	Master of Science in Education	n/a	0	0	8	12	26
Sport Management	Master of Science	n/a	39	26	25	15	22
Sport Mgt and Rec Studies	Bachelor of Science	Recreation Leadership	2	1	10	3	8
		Sport Management	1	1	9	23	26
Systems & Software	Master of Science	General	3	7	5	1	6
		Info Security & Assurance	1	2	1	3	1
Visual Communication & Design	Master of Fine Arts	n/a	1	5	1	0	2
Grand Total			1,700	1,674	1,713	1,908	2,015

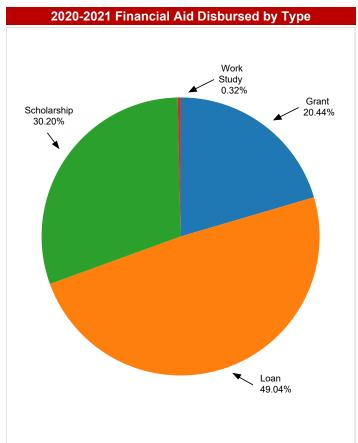
Degrees Awarded by College and Level Between July 1, 2020 and June 30, 2021						
	Undergraduate	Graduate	Doctoral	Grand Total		
College of Arts and Humanities	191	25		216		
College of Business and Industry	314	33		347		
College of Education and Professional Studies	160	236		396		
College of Health Professions and Wellness	454	103	13	570		
College of Science and Mathematics	133	22		155		
College of Social and Behavioral Sciences	211	120		331		
Grand Total	1,463	539	13	2,015		

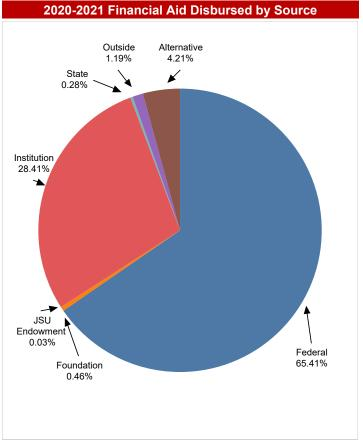






	2020-2021 Fir	nancial Aid Disbursed by Source & Type	
		Award Paid Amount	Percentage
Grant	Federal	20,008,582	20.27%
	State	171,755	0.17%
	Total	20,180,337	20.44%
Loan	Federal	44,253,173	44.82%
	Institution	1,000	0.00%
	Alternative	4,157,282	4.21%
	Total	48,411,455	49.04%
Scholarship	State	109,425	0.11%
	Foundation	455,533	0.46%
	Institution	28,049,736	28.41%
	JSU Endowment	26,360	0.03%
	Outside	1,178,644	1.19%
	Total	29,819,698	30.20%
Work Study	Federal	315,754	0.32%
	Total	315,754	0.32%
Grand Total		98,727,243	100.00%





	Resider	nce Halls and Apartr	nerits -		
Housing Type	Name	Housing Subtype	Gender	Floorplan	Requirements
Residence Hall	Crow	Freshman Housing	Male	Community Bath	
	Curtiss	Freshman Housing	Female	Community Bath	
	Daugette		Male	Private Room/Community Bath	Upperclassmen
	Dixon	Freshman Housing	Male	Community Bath	
	Fitzpatrick	Freshman Housing	Female	Community Bath	
	Logan	Freshman Housing	Female	Private Bath	
	Patterson	Freshman Housing	Male	Private Bath	
	Sparkman One Person Suite		Coed	Private Bath	Upperclassmen
	Sparkman Two Person Suite		Coed	Private Bath	Upperclassmen
Apartment	Campus Inn	Efficiency			32+ Hours
		One Bedroom			32+ Hours
	College	One Bedroom			32+ Hours
	Colonial Arms	One Bedroom			32+ Hours
		Two Bedroom			32+ Hours
	Meehan Hall Concourse Unit	Four Bedroom			32+ Hours
	Meehan Hall Efficiency	Efficiency			32+ Hours
	Meehan Hall Pod Unit (A,B,C Rooms)	Four Bedroom			32+ Hours
	Meehan Hall Pod Unit (D Rooms)	Four Bedroom			32+ Hours
	Mountain Street/Goodlett Avenue	Master Bedroom			32+ Hours
		Regular Bedroom			32+ Hours
	Pannell	Efficiency			32+ Hours
	Penn House	One Bedroom			32+ Hours
Specialty Housing	International House				
	Kappa Sigma Fraternity		Male	Community Bath	Upperclassmer
	Leadership House for Women		Female	Community Bath	24+ Hours, 2.5 GPA
	Pi Kappa Phi Fraternity		Male	Community Bath	Upperclassmen
	The Pointe@JSU	Four Bedroom			32+ Hours
		Two Bedroom			32+ Hours

Student Housing Occupancy by Year							
	2017	2018	2019	2020	2021		
% Occupied	89	88	94	90	97		
Beds Available	1,957	2,054	2,431	2,373	2,558		
Beds Occupied	1,742	1,814	2,291	2,128	2,482		

## Jacksonville State University Statement of Revenues, Expenses and Changes in Net Position (in thousands) For the Years Ended September 30, 2020 and 2019

	2020	2019
Operating Revenues		
Student Tuition and Fees, Net of Scholarship Allowances		
of \$30,677 and \$27,665	\$ 56,300	\$ 52,313
Federal Grants and Contracts	21,002	27,989
State and Local Grants and Contracts	4,086	3,343
Nongovernmental Grants and Contracts	2,325	2,405
Sales and Services of Educational Departments	47	63
Athletic Income	1,191	2,307
Other Operating Revenues	424	422
Auxiliary Enterprises:		
Residential Life	10,427	8,301
Sales and Service	6,646	7,779
Total Operating Revenues	102,448	104,922
Operating Expenses		
Instruction	50,349	48,213
Public Service	2,972	2,371
Academic Support	7,900	7,999
Student Services, Including Athletics	19,528	20,251
Research	1,114	2,256
Operation and Maintenance	18,217	3,704
Institutional Support	22,038	20,288
Scholarships and Financial Aid	13,224	12,148
Depreciation	7,818	7,090
Auxiliary Enterprises	14,037	13,347
Total Operating Expenses	157,197	137,667
Operating Loss	(54,749)	(32,745)

## Jacksonville State University Statement of Revenues, Expenses and Changes in Net Position (in thousands) For the Years Ended September 30, 2020 and 2019

## (Continued from previous page)

	2020	2019
Nonoperating Revenues and Expenses		
State Appropriations	\$ 45,520	\$ 42,618
Federal Grants	10,419	14,630
Investment Income	523	855
Gain (Loss) on Disposal of Capital Assets	10	(936)
Rental of Facilities	214	239
Interest on Debt	(2,789)	(2,832)
Insurance Recovery Income- Tornado Damage	4,700	17,162
Net Nonoperating Revenues and Expenses	58,597	71,736
Change in Net Position Before Capital Contributions	3,848	38,991
Capital Contributions Received		3,764
Change in Net Position	3,848	42,755
Total Net Position - Beginning of Year	62,727	19,972
Total Net Position - End of Year	\$ 66,575	\$ 62,727